# **BRF VanEck Brazil Small-Cap ETF**



**Fund Details** 

Fund Ticker	BRF
Intraday NAV (IIV)	BRFIV
Index Ticker	MVBRFTR
Total Net Assets (\$M)	16.58
Options	Available
Exchange	NYSE Arca
Inception Date	05/12/09

#### **Fund Data**

Number of Holdings	101
Currency	USD
Price/Earnings Ratio*	8.34
Price/Book Ratio*	1.10
Weighted Avg. Market Cap (\$M)	\$1,345
30-Day SEC Yield *	3.73%
NAV: 52 Week High/Low	\$16.92/\$10.87

\*30-Day SEC Yield is based on the most recent 30day period and reflects the investment income earned after deducting a fund's expenses for the period. This yield does not necessarily reflect the yield that an investor will receive. Distributions may vary from time to time. A weighted harmonic average is used to calculate this metric. Price/Book Ratio is the price of a security divided by the book value per share of the security. Price/Earnings Ratio is the price of a security divided by the last twelve months earnings per share of the security.

#### Fees and Expenses\*

	0.57%
Other Expenses	0.0.70
Acquired Fund Fees and Expenses	0.02%
Gross Expense Ratio	1.09%
Fee Waivers and Expense Reimbursement	-0.39%
Net Expense Ratio	0.70%

Fees and ExpensesExpenses for BRF are capped contractually at 0.59% until May 1, 2025. Cap excludes acquired fund fees and expenses, interest expense, trading expenses, taxes and extraordinary expenses.

#### **Fund Description**

VanEck Brazil Small-Cap ETF (BRF®) seeks to replicate as closely as possible, before fees and expenses, the price and yield performance of the MVIS® Brazil Small-Cap Index (MVBRFTR), which includes securities of small capitalization companies that are incorporated in Brazil or that are incorporated outside of Brazil but have at least 50% of their revenues/related assets in

#### **Top 10 Holdings**

Holding Name	Ticker	% of Net Assets		
3R PETROLEUM OLEO E GAS SA	BRAV3 BZ	4.38		
ALUPAR INVESTIMENTO SA	ALUP11 BZ	3.27		
MODEC INC	6269 JP	3.23		
CYRELA BRAZIL REALTY SA EMPREENDIMENTOS	CYRE3 BZ	3.11		
SANTOS BRASIL PARTICIPACOES SA	STBP3 BZ	2.85		
MARFRIG GLOBAL FOODS SA	MRFG3 BZ	2.66		
INTER & CO INC	INTR US	2.59		
BANCO PAN SA	BPAN4 BZ	2.14		
MARCOPOLO SA	POMO4 BZ	2.11		
ARCOS DORADOS HOLDINGS INC	ARCO US	2.09		
Top 10 Total		28.43		

### Performance History: Average Annual Total Returns\* (%)

								LIFE
Month End as of 03/31/25	1 MO	3 МО	YTD	1 YR	3 YR	5 YR	10 YR	05/12/09
BRF (NAV)	8.32	15.09	15.09	-21.08	-10.28	2.90	1.17	-0.20
BRF (Share Price)	8.58	16.02	16.02	-20.79	-10.17	3.01	1.10	-0.20
MVBRFTR (Index)	7.75	14.77	14.77	-21.01	-9.68	3.44	1.82	0.44
Performance Differential (NAV - Index)	0.57	0.32	0.32	-0.07	-0.60	-0.54	-0.65	-0.64
								LIFE
Quarter End as of 03/31/25	1 MO	3 МО	YTD	1 YR	3 YR	5 YR	10 YR	05/12/09
BRF (NAV)	8.32	15.09	15.09	-21.08	-10.28	2.90	1.17	-0.20
BRF (Share Price)	8.58	16.02	16.02	-20.79	-10.17	3.01	1.10	-0.20
MVBRFTR (Index)	7.75	14.77	14.77	-21.01	-9.68	3.44	1.82	0.44
Performance Differential (NAV - Index)	0.57	0.32	0.32	-0.07	-0.60	-0.54	-0.65	-0.64
*D ( ) ( )								

<sup>\*</sup>Returns less than one year are not annualized.

In the absence of temporary expense waivers or reimbursements, the 30-Day SEC Yield for VanEck Brazil Small-Cap ETF would have been 3.14% on 03/31/25.

The performance data quoted represents past performance. Past performance is not a guarantee of future results. Investment return and principal value of an investment will fluctuate so that an investor's shares, when redeemed, may be worth more or less than their original cost. Performance may be lower or higher than performance data quoted. Please call 800.826.2333 or visit vaneck.com for performance current to the most recent month ended.

The "Net Asset Value" (NAV) of a Fund is determined at the close of each business day, and represents the dollar value of one share of the fund; it is calculated by taking the total assets of the fund, subtracting total liabilities, and dividing by the total number of shares outstanding. The NAV is not necessarily the same as the ETF 's intraday trading value. Investors should not expect to buy or sell shares at NAV.

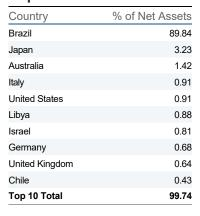
As of March 31, 2025

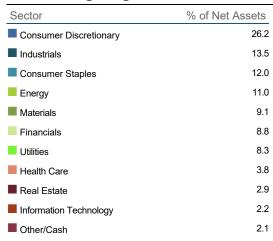
# BRF VanEck Brazil Small-Cap ETF

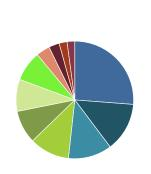
### **Top 10 Countries**

## **Sector Weightings**

As of	Marc	h 31	I, 2025







Index returns are not Fund returns and do not reflect any management fees or brokerage expenses. Certain indices may take into account withholding taxes. Investors can not invest directly in the Index. Index returns assume that dividends have been reinvested.

An investment in the Fund may be subject to risks which include, but are not limited to, special risk considerations of investing in Brazilian issuers, foreign securities, emerging market issuers, foreign currency, depositary receipts, consumer discretionary sector, industrials sectors, utilities sector, energy sector, micro- and small-capitalization companies, cash transactions, equity securities, market, operational, index tracking, authorized participant concentration, no guarantee of active trading market, trading issues, passive management, fund shares trading, premium/discount and liquidity of fund shares and index-related concentration risks, all of which may adversely affect the Fund. Emerging market issuers and foreign securities may be subject to securities markets, political and economic, investment and repatriation restrictions, different rules and regulations, less publicly available financial information, foreign currency and exchange rates, operational and settlement, and corporate and securities laws risks. Micro- and small-capitalization companies may be subject to elevated risks.

MVIS Brazil Small-Cap Index is the exclusive property of MarketVector Indexes GmbH (a wholly owned subsidiary of Van Eck Securities Corporation), which has contracted with Solactive AG to maintain and calculate the Index. Solactive AG uses its best efforts to ensure that the Index is calculated correctly. Irrespective of its obligations towards MarketVector Indexes GmbH, Solactive AG has no obligation to point out errors in the Index to third parties. The VanEck Brazil Small-Cap ETF is not sponsored, endorsed, sold or promoted by MarketVector Indexes GmbH and MarketVector Indexes GmbH makes no representation regarding the advisability of investing in the Fund.

Investing involves substantial risk and high volatility, including possible loss of principal. An investor should consider the investment objective, risks, charges and expenses of the Fund carefully before investing. To obtain a prospectus and summary prospectus, which contains this and other information, call 800.826.2333 or visit vaneck.com. Please read the prospectus and summary prospectus carefully before investing.

This content is published in the United States for residents of specified countries. Investors are subject to securities and tax regulations within their applicable jurisdictions that are not addressed on this content. Nothing in this content should be considered a solicitation to buy or an offer to sell shares of any investment in any jurisdiction where the offer or solicitation would be unlawful under the securities laws of such jurisdiction, nor is it intended as investment, tax, financial, or legal advice. Investors should seek such professional advice for their particular situation and jurisdiction.

Van Eck Securities Corporation, Distributor, a wholly-owned subsidiary of Van Eck Associates Corporation | 666 Third Avenue | New York, NY 10017

FUND TICKER: BRF 800.826.2333 <u>VANECK.COM</u>